

Welcome to Seeds of Literacy's Video Lessons

Desktop & Laptop Instructions

Seeds of Literacy is offering live video lessons with tutors. You can watch a live tutor talk about important subjects.

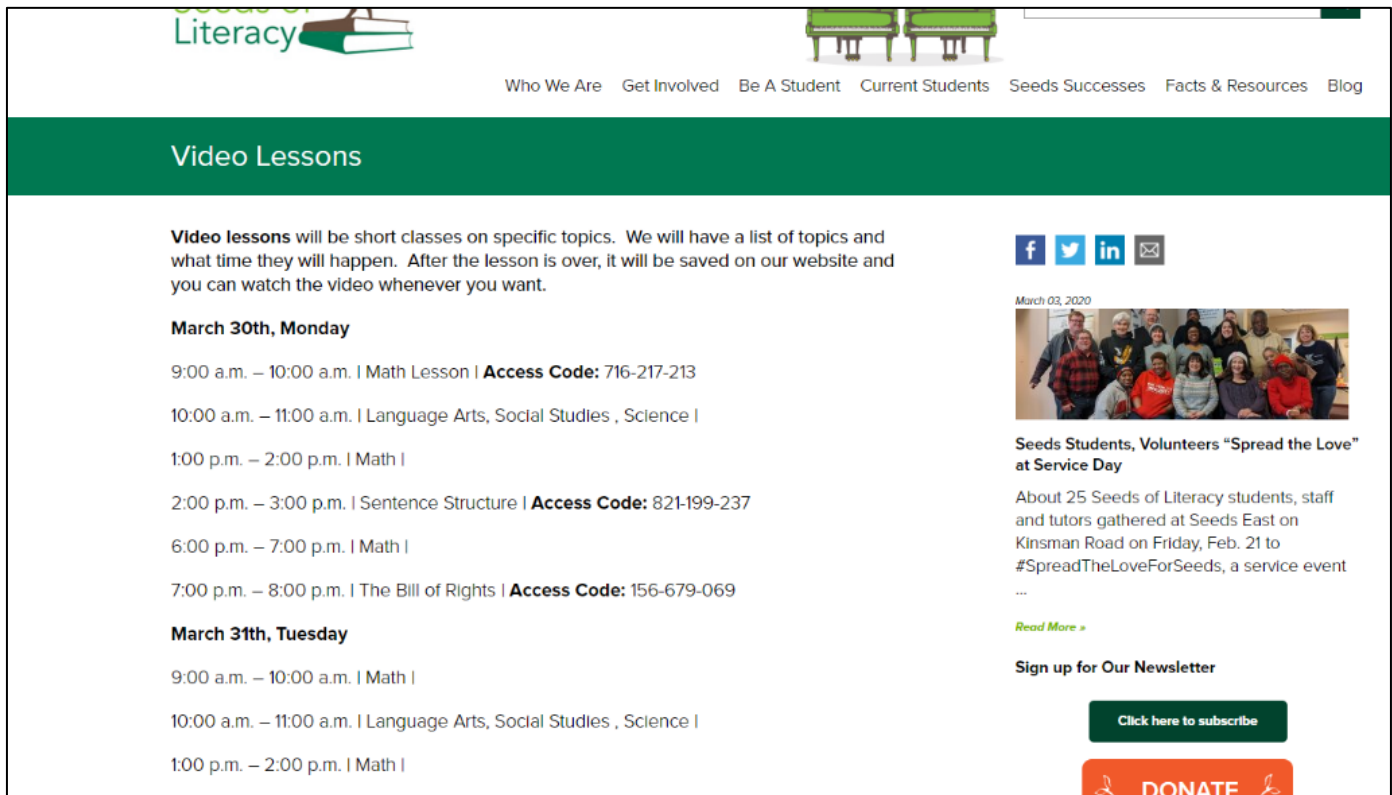
The live lessons will follow the normal class schedule.

Our website has a full list of **Video Lessons** and when they will happen. You can also watch **Recorded Lessons** if you were not able to watch it live. Both are on the **Student Resource** page:

www.seedsofliteracy.org/current-student-resources/student-resources/

If you want to get these lessons on your desktop computer or on a laptop, follow the instructions below:

- 1) On the **Video Lessons** page, look for the name of the lesson you want. There should be a number written underneath. Write the number down. Then, click on the name of the lesson to see the video.



The screenshot shows the 'Video Lessons' page on the Seeds of Literacy website. The page has a green header with the 'Seeds of Literacy' logo and a navigation menu: 'Who We Are', 'Get Involved', 'Be A Student', 'Current Students', 'Seeds Successes', 'Facts & Resources', and 'Blog'. Below the header is a green banner with the text 'Video Lessons'. The main content area is white and contains a description of video lessons, a list of upcoming lessons for March 30th and 31st, and a sidebar with social media links, a photo of students, and a newsletter sign-up button.

Seeds of Literacy

Who We Are | Get Involved | Be A Student | Current Students | Seeds Successes | Facts & Resources | Blog

Video Lessons

Video lessons will be short classes on specific topics. We will have a list of topics and what time they will happen. After the lesson is over, it will be saved on our website and you can watch the video whenever you want.

March 30th, Monday

9:00 a.m. – 10:00 a.m. | Math Lesson | **Access Code:** 716-217-213

10:00 a.m. – 11:00 a.m. | Language Arts, Social Studies, Science |

1:00 p.m. – 2:00 p.m. | Math |

2:00 p.m. – 3:00 p.m. | Sentence Structure | **Access Code:** 821-199-237

6:00 p.m. – 7:00 p.m. | Math |

7:00 p.m. – 8:00 p.m. | The Bill of Rights | **Access Code:** 156-679-069

March 31th, Tuesday


9:00 a.m. – 10:00 a.m. | Math |

10:00 a.m. – 11:00 a.m. | Language Arts, Social Studies, Science |

1:00 p.m. – 2:00 p.m. | Math |

Facebook | Twitter | LinkedIn | Email

March 03, 2020



Seeds Students, Volunteers "Spread the Love" at Service Day

About 25 Seeds of Literacy students, staff and tutors gathered at Seeds East on Kinsman Road on Friday, Feb. 21 to #SpreadTheLoveForSeeds, a service event

...

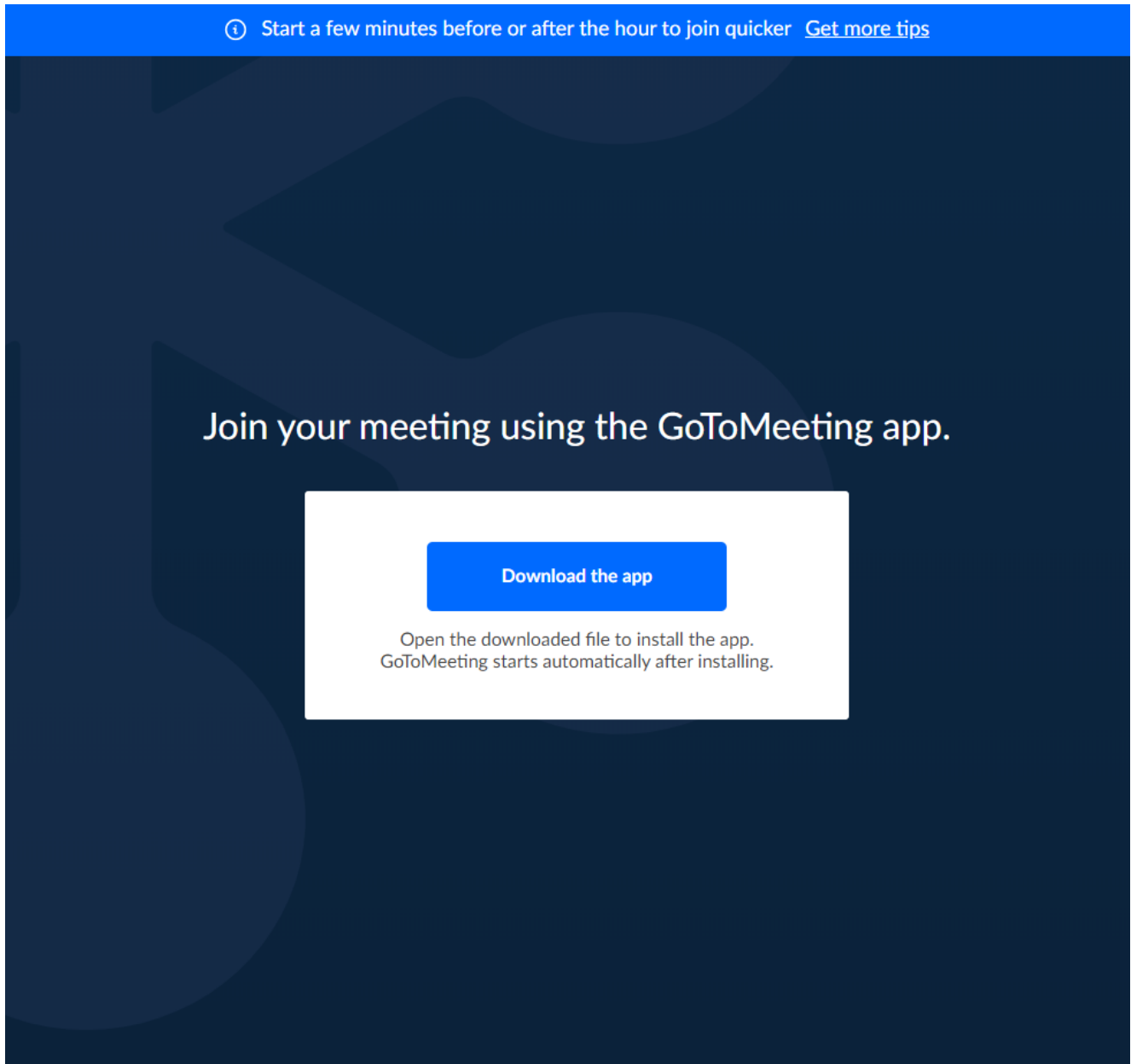
[Read More »](#)

Sign up for Our Newsletter

[Click here to subscribe](#)

[DONATE](#)

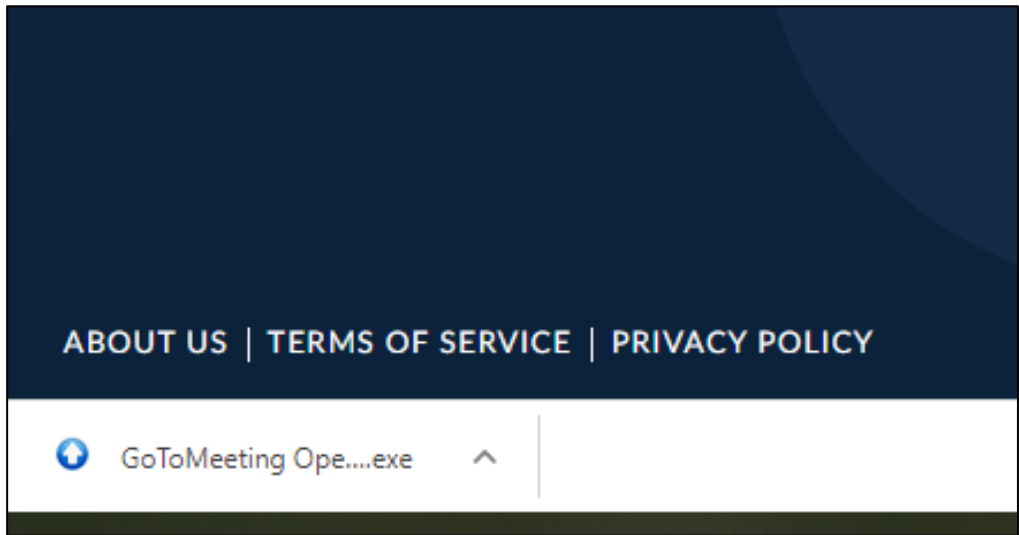
- 2) The lesson webpage is called GoToMeeting. The first time you go there, it will ask you to download an app. You cannot see the lesson until you download the app.
- Don't wait until the last minute! The app takes several minutes to download and install, so you should do that ahead of time.



Continue to the next
page

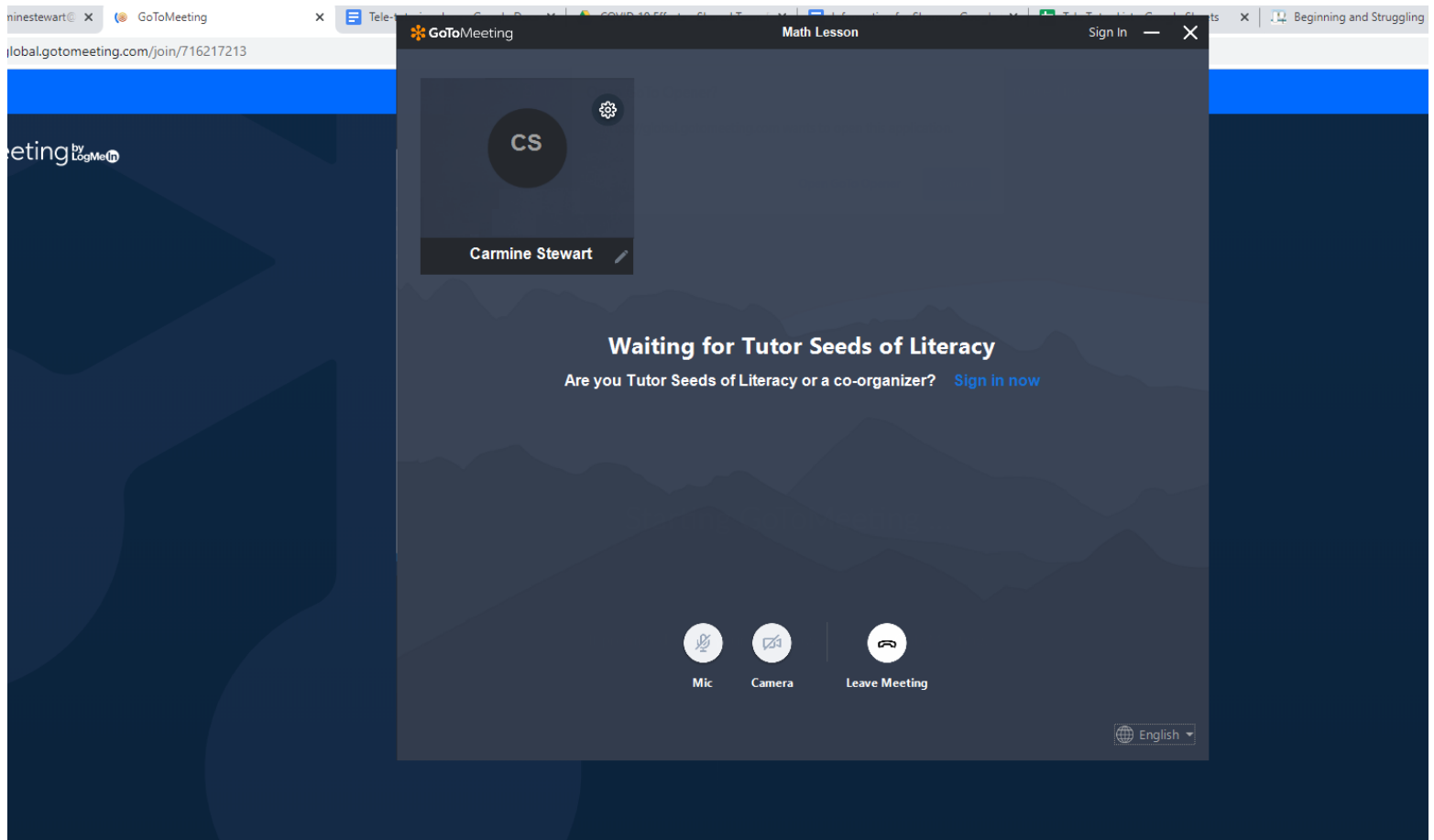


3) The app will appear in the bottom of your screen, like this:

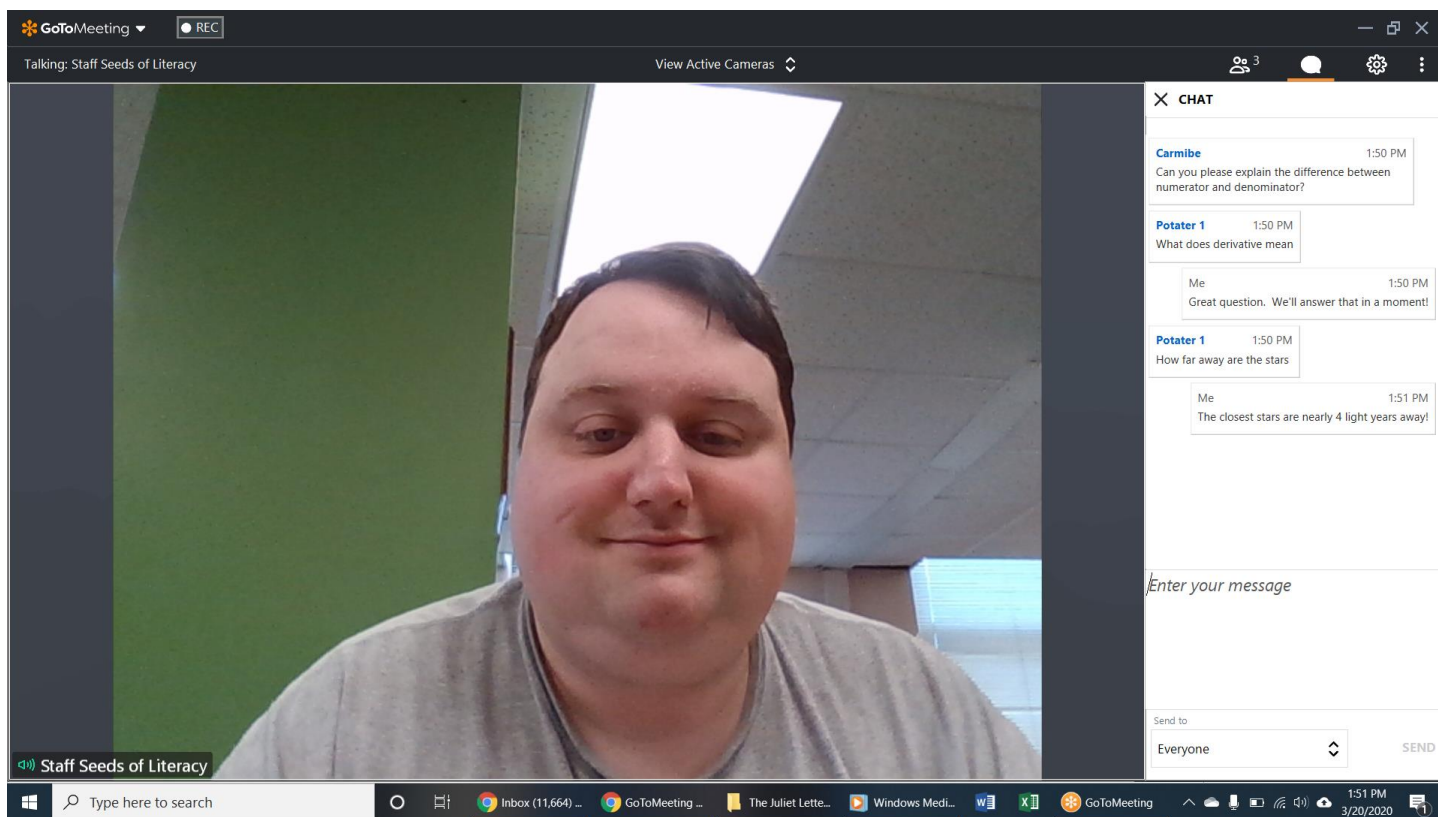


Click on this to open the meeting. It may take a minute to install and open.

If the tutor has not arrived, you will have to wait for them. That will look like this:



When the lesson begins, the tutor's face should appear on the screen.



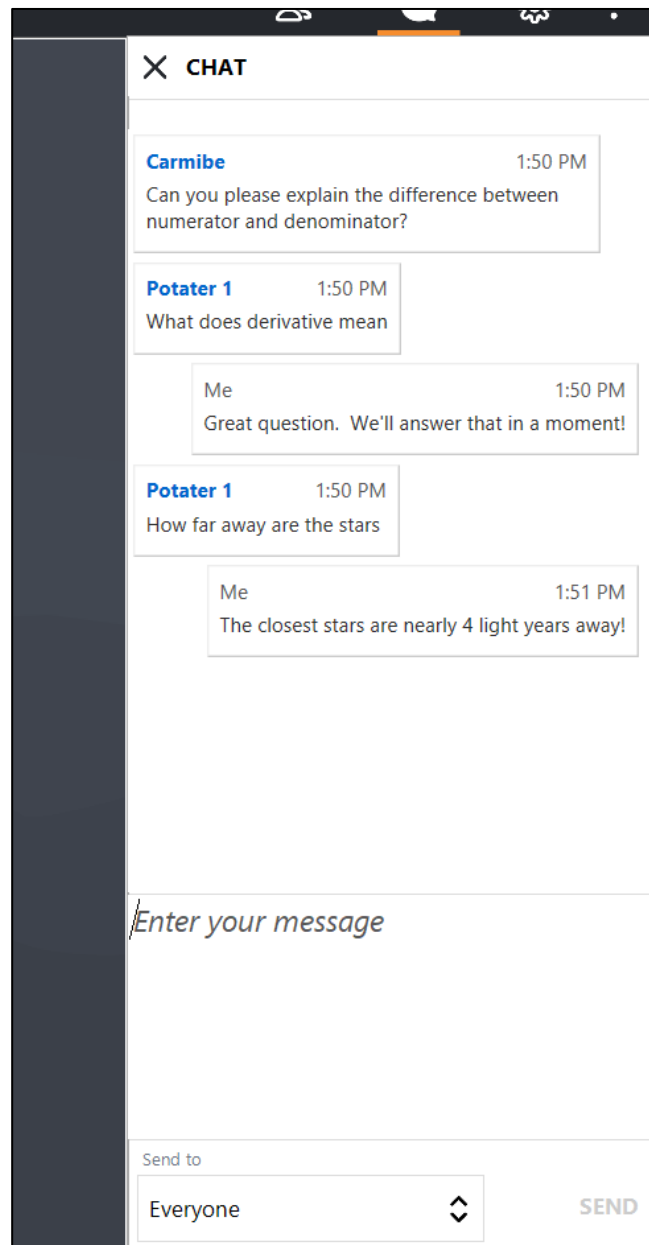
If you want to ask a question, click on the word bubble icon in the top right corner.



Continue to the next
page



This will bring up a chat menu. You can type any questions or comments here.



To watch lessons that already happened, go to the **Recorded Lessons** link on the **Student Resources** page. This will bring up a list of lessons for you to watch.